

CH-3 Headset Black Line

When it matters the most...

The new CH-3 Headset will bring hearing protection and communication in noisy environments into a new level of performance. Critical communication has never been easier.



New design for enhanced comfort during long hours of use

Newly designed dual mold cups give a modern and slim look together with the new black and grey colour for situations when you need to better blend in with your surroundings. Cup size is reduced with retained high attenuation and comfortable space for ears. The reduced size also contributes to less weight which can enhance comfort during long hours of use.

We have designed an all new headband with improved flexibility to better fit different types of head shapes. Headband cable is easily detachable from headband in need of replacement.



Excellent acoustical performance

To get excellent acoustical performance and audibility in noise, we designed a new earphone with improved efficiency and frequency optimization to match today's digital equipment.

It will give you the utmost performance for your critical communication.

3M™ PELTOR™ CH-3 Headset

CH-3 Headset is the solution for easy Push-To-Talk (PTT) in rough and dirty environment where it's more convenient to have an external PTT on your chest to control your 2-way radio.

Alternatively, you can connect into various types of vehicle intercom.

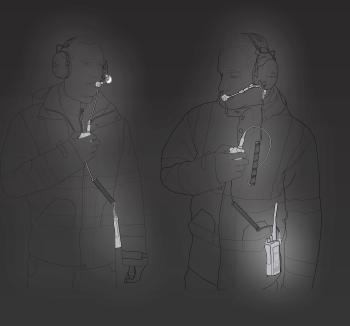




M174H32A-11USV

MT74H52P3E-110 SV

| FLX2 Cable | Description |
|-------------|------------------------------|
| FLX2-200 | Cable J11 Standard |
| FLX2-200-02 | Cable J11 NATO |
| FLX2-201 | Cable Ground Mechanic |
| FLX2-210 | Cable 10m Straight, open end |
| FLX2-211 | Cable Curled, open end |




Pin Configuration for -110 Headset

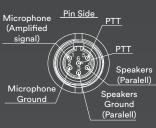


3M™ PELTOR™ CH-3 Headset with PTT

CH-3 FLX2 Headset with PTT is the solution when you want a smooth and easy-to-use, set-up with fewer cables and easy access to the PTT on your left side of the headset.



Pin Configuration for -111 Headset





MT74H52A-111 SV



MT74H52P3E-111 SV

| FLX2 Cable | Description |
|------------|---------------------------------|
| FLX2-28 | Cable for Mobile/DECT Phone |
| FLX2-111 | Cable for Hytera PD7 Series |
| FLX2-112 | Cable for Hytera HP6/7 |
| FLX2-35 | Cable for Icom 2-Pin Angled |
| FLX2-44 | Cable for Icom F31/F41 |
| FLX2-64 | Cable for Icom F34/F44 |
| FLX2-36 | Cable for Kenwood 2-Pin |
| FLX2-107 | Cable for Kenwood NX5000 |
| FLX2-18 | Cable for Motorola GP900 |
| FLX2-21 | Cable for Motorola GP300,DP1400 |
| FLX2-32 | Cable for Motorola GP340 |
| FLX2-63 | Cable for Motorola DP4/APX |
| FLX2-65 | Cable for Motorola GP344 |
| FLX2-69 | Cable for Motorola DP2400/3441 |
| FLX2-114 | Cable for Motorola R7 |
| FLX2-101 | Cable for Sepura STP8/9000 |
| FLX2-115 | Cable for Tait TP8/9 |

What you maintain, remains the same

Hygiene products that helps you to keep your product clean and extend the life of the headset. 3M PELTOR recommend to replace the hygiene kit every 6 month or when it becomes damaged.

Hygiene kits

| Article number | Description |
|----------------|--|
| HY100A | Hygiene covers. Simply peel and stick to your headset cushion |
| HYM1000 | Hygiene tape. Help keep your microphone free from moisture and dust. Simply wrap around your headset microphone. |
| HY84 | Hygiene kit including 2 foams and 2 cushions |
| HY80 | Gel rings including 2 cushions |









HYM1000

HY84



3M Personal Safety Division 3M Svenska AB, Box 2341 SE-331 02 Värnamo Sweden Phone: +46 (0) 370 65 65 65 Internet: www.3M.com/peltor

Please recycle. Printed in Sweden. © 3M 2024. All rights reserved. 3M and PELTOR are trademarks of 3M Company, used under license in Canada.

Warranty:
The warranty does not cover any damage caused by neglected maintenance or careless handling.
For more information on maintenance, please see the user instruction.

For complete warranty condition, contact your dealer or local 3M office

Important Notice
3M does not accept liability of any kind, be it direct or consequential (including, but not limited to, loss of profits, business and/or goodwill) arising from reliance upon any information herein provided by 3M.

The user is responsible for determining the suitability of the products for their intended use. Nothing in this statement will be deemed to exclude or restrict

3M's liability for death or personal injury arising from its negligence.

 ${\bf 3M}\ acknowledges\ the\ respective\ Trademark\ Owners's\ rights\ in\ this\ litter ature.$

In Europe, 3M PELTOR products may also be appropriate for certain non-work uses. Always read and follow User Instructions.





